#datafree[™]

Moya Messenger #datafree Audience Profile July 2019

OVERVIEW

Moya Messenger is a fully functional #datafree messenger which also gives users access to a wide range of #datafree content in its Discover area.

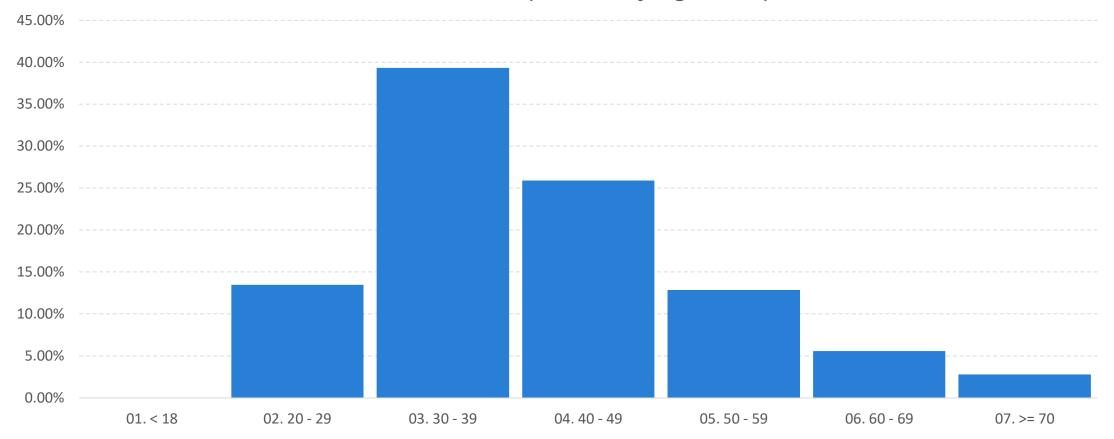
USER PROFILE ENRICHMENT

In July 2019 we used the services of Omnisient (<u>http://omnisient.com</u>) to enrich the profiles of Moya users. In November 2019 Moya has 1.5 million monthly active users (MAUs) 0.8M of which are Daily Active Users.

Omnisient has created a secure data exchange that enables businesses to businesses data sharing that eliminates compliance and data security concerns. Intersect enables each business to encrypt (tokenise) all personal information of customers/users before sharing the data in a decentralized cloud environment. This makes it possible for any business to load their data to the platform and derive insight from the platform while being totally popia compliant. Omnisient sourced a reputable data vendor named Strive (www.strive.co.za) to profile the Moya user base. Strive currently provides analytical growth solutions to a number of banks, retailers and insurers and have a base of 23 million consumers that could be matched to Moya based on encrypted cell numbers. Strive have a history of creating demographic insights and lifestyle indicators that have been sourced from publicly available and derived analytics.

65%* IS BETWEEN 30 - 50

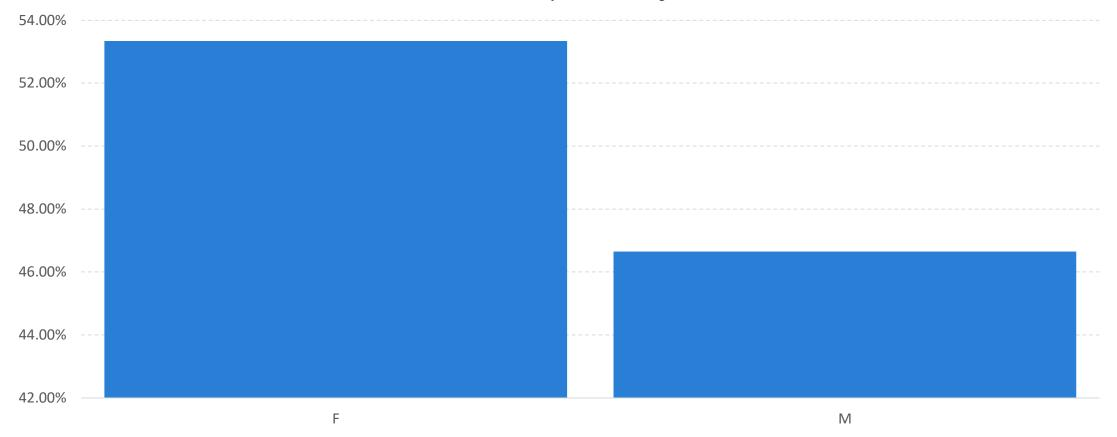
% of Enriched Population by Age Group



Moya #datafree Audience Profile

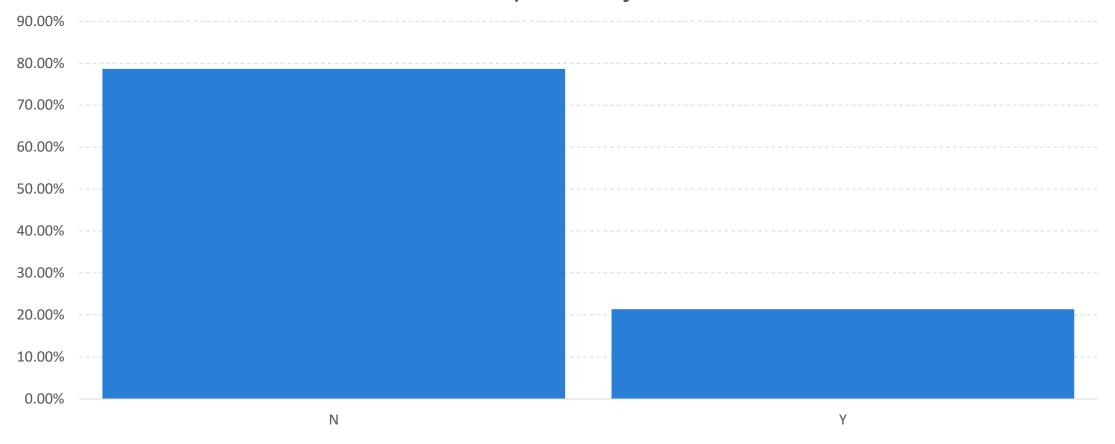
53%* IS FEMALE

% of Enriched Population by Gender



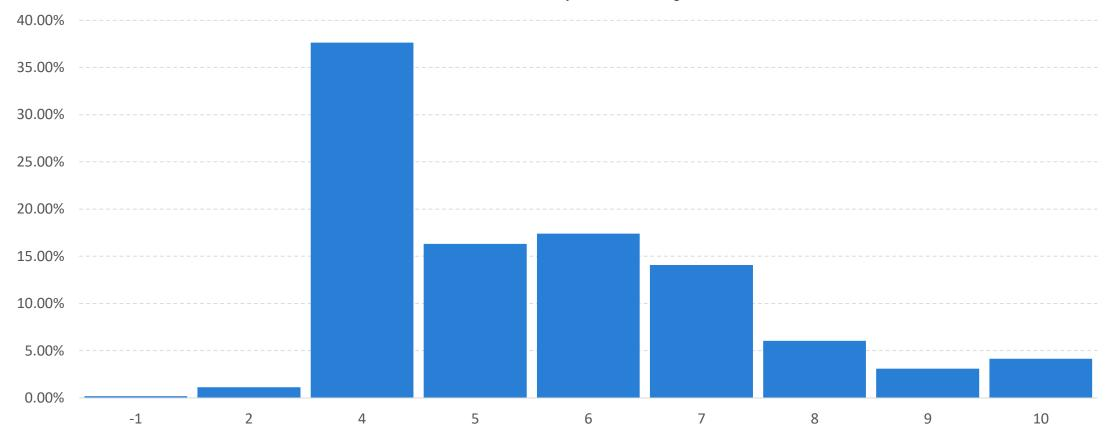
23%* IS MARRIED

% of Enriched Population by Marital Status



29%* IS LSM 7-10

% of Enriched Population by LSM



15%* EARN MORE THAN R10k PER MONTH

70.00% 60.00% 50.00% 40.00% 30.00% 20.00% 10.00% 0.00% 09. >R70K 00. Unknown 01. <R2.5K 02. R2.5K - R5K 03. R5K - R7.5K 04. R7.5K -05. R10K -06. R15K -07. R25K -08. R50K -R10K R15K R25K R50K R70K

% of Enriched Population by Monthly Salary Prediction

BROADLY REPRESENTED GEOGRAPHICALLY (OVER INDEX IN KZN AND UNDER INDEX IN CAPE & LIMPOPO)

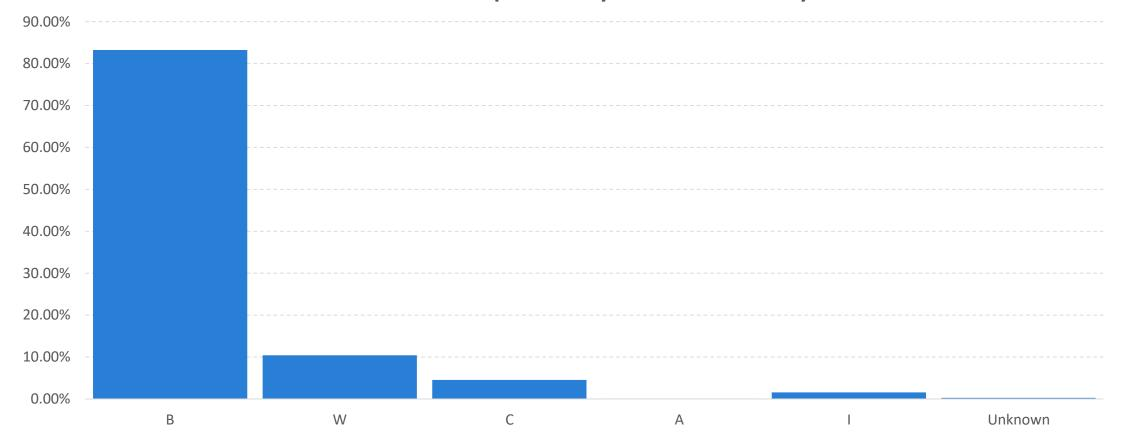
35.00% 150% 140% 30.00% 130% 25.00% 120% 110% 20.00% 100% 15.00% 90% 80% 10.00% 70% 5.00% 60% 0.00% 50% Eastern Cape Kwazulu Natal Mpumalanga North West Northern Cape Western Cape Free State Gauteng Limpopo New —Index

% of Enriched Population by Province and Index to Universe Distribution

Moya #datafree Audience Profile

82%* PREDICTED TO BE BLACK

% of Enriched Population by Predicted Ethnicity



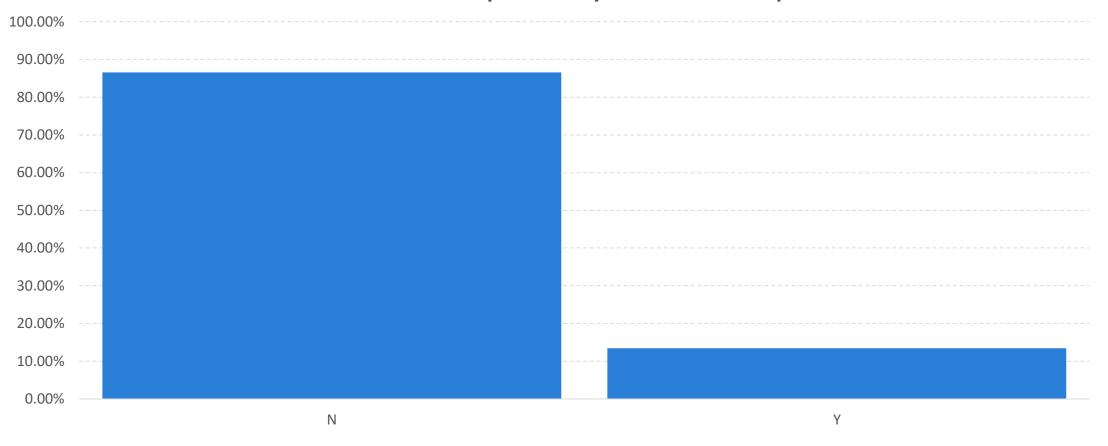
Moya #datafree Audience Profile

***OF THE ENRICHED MOYA POPULATION**

9

15%* HOME OWNERS

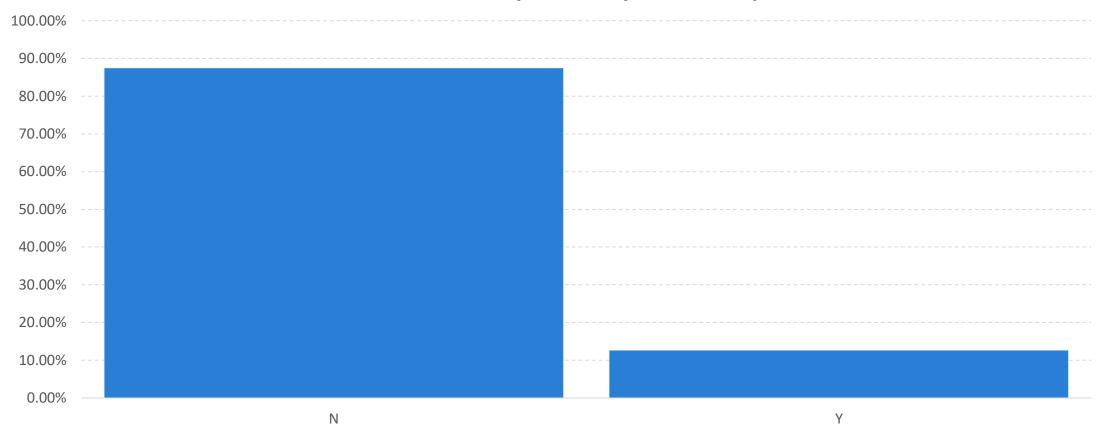
% of Enriched Population by Home Ownership



10

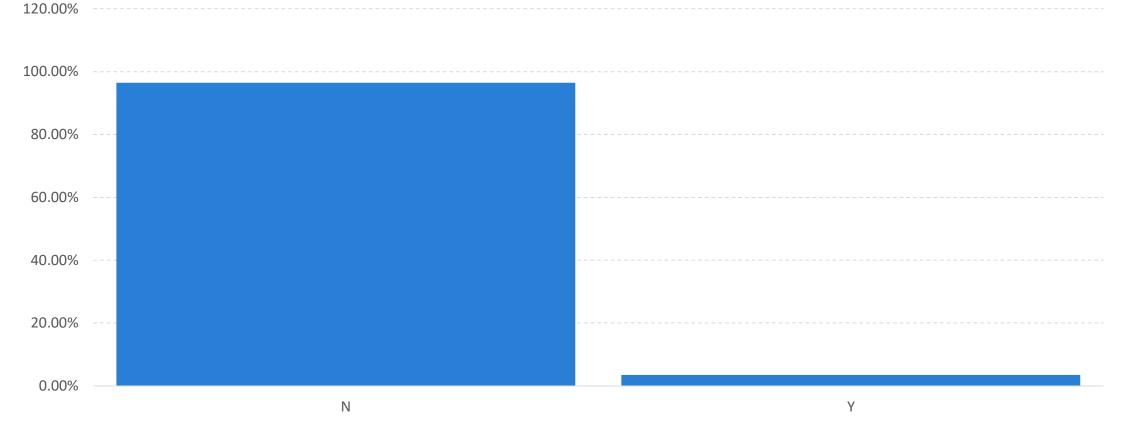
13%* DIRECTORS OF BUSINESSES

% of Enriched Population by Directorship



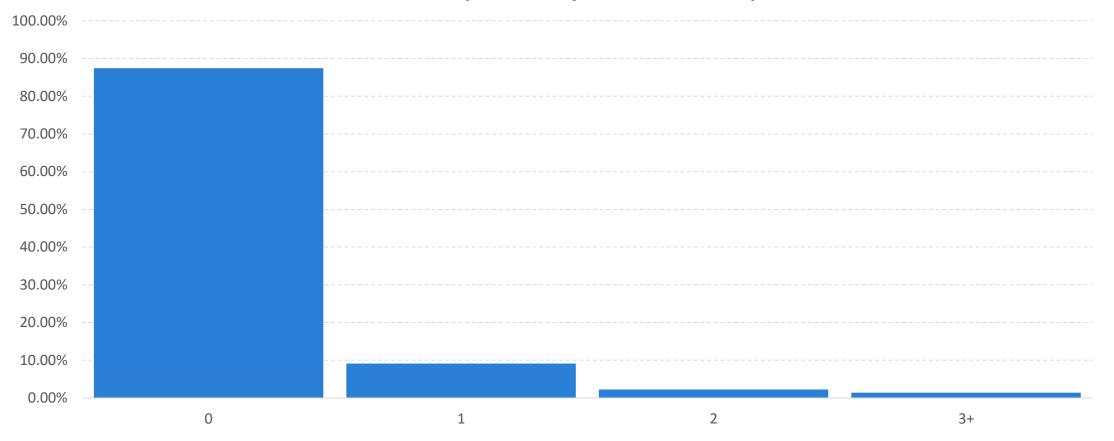
4%* ARE PREDICTED ENTREPRENEURS

% of Enriched Population by Predicted Entrepreneur



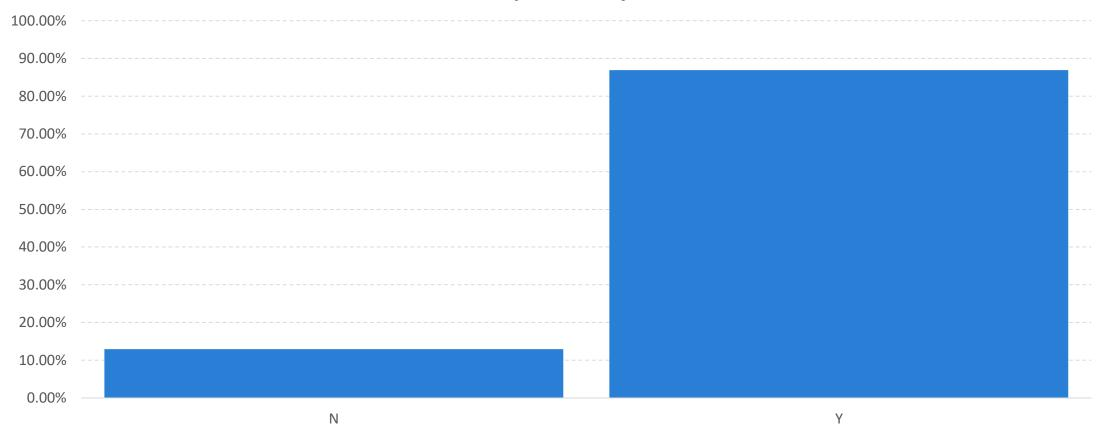
1.5%* ASSOCIATED TO 3 OR MORE COMPANIES

% of Enriched Population by Associated Companies



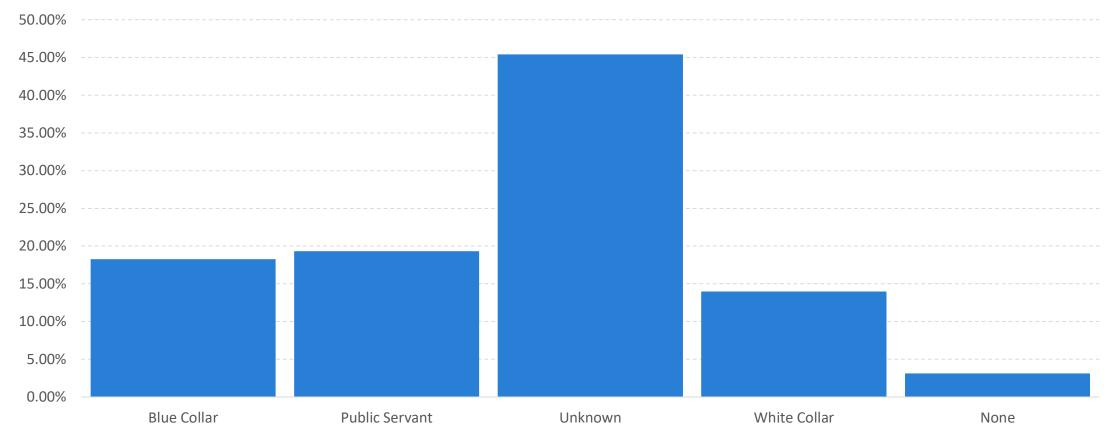
87%* ARE CREDIT ACTIVE

% of Enriched Population by Credit Active



20%* ARE PREDICTED PUBLIC SERVANTS

% of Enriched Population by Pay Type



Moya #datafree Audience Profile

99.5%* ARE SOUTH AFRICAN CITIZENS

2.5% of the numbers loaded are not SA format (not matched)

% of Enriched Population by Pay Type

120.00%	
100.00%	
80.00%	
60.00%	
40.00%	
20.00%	
0.00%	 Y

CONTACT

Moya Messenger is owned, managed and powered by biNu Africa.

biNu

For more information please email <u>info@bi.nu</u> Or call Jeremy GEORGE on +27 728231328 <u>https://bi.nu</u>