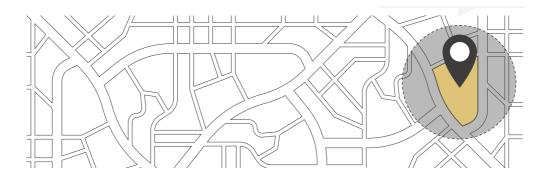


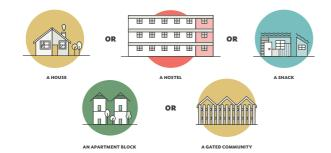
## How is the respondent at an interview site selected? Quality of Life V 2017/18 Survey



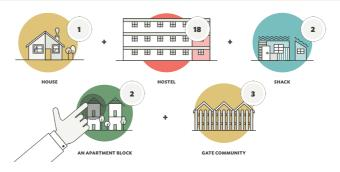
After the target interview sites have been identified they are allocated to a fieldworker. The fieldworker uses a 80m geofence to locate the interview site on the ground. Once located, selection of the respondent can begin.



## WHAT KIND OF DWELLINGS CAN BE FOUND AT THE INTERVIEW SITE?

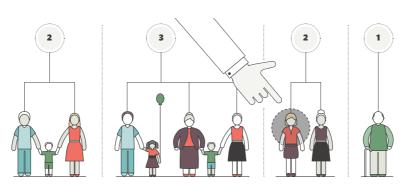


## HOW MANY SEPARATE RESIDENCES OR HOUSEHOLDS ARE CONTAINED IN THE DWELLING?



1 residence is randomly selected

## **HOW MANY ADULTS IN THE HOUSEHOLD?**



1 adult is randomly selected to be interviewed